CHAPTER 2

MEASURING PRODUCT COSTS

Questions, Exercises, Problems, and Cases: Answers and Solutions

- 2.1 See text or glossary at the end of the book.
- Under a job-costing system, costs are accumulated by job. Thus, allocation of these "costs" to output is relatively simple since the product is a well-defined, specific customer order. Under process costing, costs are accumulated by department or production processes. Costs are then spread evenly over the units produced.
- 2.3 Service organizations do not have a tangible "good." Therefore, there is no tangible item which would qualify as an inventory item. All of the costs of service personnel are considered expired as incurred. The organization's product—service—is provided in the period in which service labor costs are incurred.
- 2.4 An operation is a standardized method of making a product that is repeatedly performed.
- 2.5 Operation costing has characteristics of both job costing and process costing, so it is called a "hybrid" of these two.
- 2.6 Beginning Balance + Transfers In = Transfers Out + Ending Balance.
- Assigning costs to the wrong jobs gives misinformation about the costs of jobs. This misinformation affects the evaluation of the performance of job supervisors. It affects job pricing if the job is partially or totally cost-plus pricing. Managers use cost information about past jobs to estimate the costs, and therefore the prices, of future jobs. Misinformation about jobs affects the cost estimates and prices of future jobs.
- 2.8 We agree with the controller in this situation. Often, job costing is too detailed and expensive to operate for routine batches of homogeneous goods.
- 2.9 For JIT to be feasible, a company should have reliable suppliers of production inputs, customers who are predictable in placing orders, quality production, workers skilled to perform multiple tasks, and a high quality work ethic.

2-1 Solutions

- 2.10 Just-in-time allows companies to reduce inventory levels and the time between production and delivery. Lower inventory levels and reduced delivery time enables accountants to expense virtually all costs in the period in which they are incurred, which reduces record-keeping, particularly for inventories. Companies have been known to save hundreds of thousands of journal entries every year.
- 2.11 Both service and manufacturing companies need good managerial accounting information; the difference in providing quality is in the timing. Service organizations do not produce inventory but deliver the service directly to the customer so that defects are harder to prevent. Manufacturing companies can check the quality of products before they are shipped to customers so errors can be detected and corrected.
- A company using operation costing will typically use different materials for each type of product, which is similar to job costing where each job or batch is unique. The different products will pass through operations in which each product has the same work done on it in the operation. For example, a company may install different materials as seat covers in an automobile—leather, vinyl, or cloth. The operation of installing seat covers could be essentially the same for each type of material so the application of labor and overhead would be similar to process costing. In practice, differences in materials could affect the operation. It is easy to imagine that particular materials would be harder to install, for example. The essential costing system would still be operation costing, nevertheless.
- 2.13 JIT can save inventory carrying costs and accounting record-keeping costs. It also may reduce costs of production problems such as poor quality that can be hidden by keeping inventories and buffer stocks between production work stations.
- 2.14 Using JIT, production costs are immediately expensed through Cost of Goods Sold as those costs are incurred. If there are inventories at the end of a reporting period, the accountants credit Cost of Goods Sold and debit inventory accounts to "back out" inventory amounts from Cost of Goods Sold.
- 2.15 If a company maintains no inventories, it will have to shut down production whenever a supplier does not deliver the proper materials of the specified quality at the right time.
- 2.16 The manager of the Gravins Division reported overstated ending inventory levels to increase profits. However, after one period, he was faced with the dilemma of having to again overstate ending inventory so as to not reduce profits. This situation continued until top management noticed the unusually large amount of ending inventory and uncovered the fraud.

2.17 Some companies that make products using processes are:

Husch (wine)

Bethlehem Steel (steel)

Pillsbury (flour products)

 $Kellogg\left(cereal\right)$

MJB (coffee)

Heinz (catsup)

Miller Brewing Company (beer)

ExxonMobil (petroleum)

2.18 Some companies that produce jobs are:

Accenture (consulting)

Guy F. Atkinson (construction)

Bechtel (engineering)

Any university (research grants)

Thomson/South-Western (this book)

Any hospital (surgeries)

Universal Studios (movies)

2.19 (Mark Landman; cost flow model.)

In general, apply the following model:

$$BB + TI = TO + EB$$

Midwest: BB +
$$$200,000 = $180,000 + $60,000$$

BB = \$180,000 + \$60,000 - \$200,000

BB = \$40,000

Northeast: \$60,000 + \$200,000 = \$220,000 + EB

EB = \$60,000 + \$200,000 - \$220,000

EB = \$40,000

Southeast: BB + \$160,000 = \$150,000 + \$40,000

BB = \$150,000 + \$40,000 - \$160,000

BB = \$30,000

2-3 Solutions

2.20 (BBQ Company; cost flow model.)

In general, apply the following model:

$$BB + TI = TO + EB$$

Fluid: EB =
$$$40,000 + $180,000 - $80,000$$

$$EB = $140,000$$

Matches: EB =
$$\$60,000 + \$340,000 - \$380,000$$

$$EB = $20,000$$

Burn
$$$60,000 + $120,000 = $140,000 + EB$$

Ointment: EB =
$$\$60,000 + \$120,000 - \$140,000$$

$$EB = $40,000$$

Fireplace Screens:

We cannot compute the ending inventory because we have two unknowns in the basic cost flow equation. We need to know beginning inventory to compute ending inventory.

2.21 (Aqua Man Corporation; cost flow model.)

In general, apply the following model:

$$BB + TI = TO + EB$$

Rafts: EB =
$$$160,000 + $180,000 - $240,000$$

$$EB = $100,000$$

Rubber
$$$60,000 + $90,000 = $110,000 + EB$$

Duckies: EB =
$$\$60,000 + \$90,000 - \$110,000$$

$$EB = $40,000$$

$$EB = \$60,000 + \$480,000 - \$540,000$$

$$EB = \$0$$

Diving Equipment:

Cannot compute the ending inventory because we have two unknowns in the basic cost flow equation. We need to know beginning inventory to compute ending inventory.

2.22 (Candice & Bergman; cost flow model.)

In general, apply the following model:

$$BB + TI = TO + EB$$

to find what the ending inventory should be per the records.

Computers:
$$$20,000 + $40,000 = $35,000 + EB$$

EB = \$20,000 + \$40,000 - \$35,000

EB = \$25,000

\$5,000 (= \$25,000 - \$20,000 physical count) worth of computers is missing.

Televisions: \$20,000 + \$50,000 = \$55,000 + EB

EB = \$20,000 + \$50,000 - \$55,000

EB = \$15,000

10,000 = 15,000 - 5,000 physical count) worth of televisions is missing.

Compact \$15,000 + \$20,000 = \$25,000 + EB

Disc EB = \$15,000 + \$20,000 - \$25,000

Players: EB = \$10,000

No discrepancy in compact-disc player.

2-5 Solutions

2.23 (Franklin, LLP; cost flow model.)

Use the cost flow equation,

$$BB + TI = TO + EB$$

to find what the ending inventory should be per the records.

Computer
$$$600,000 + $1,600,000 = $1,800,000 + EB$$

Chips: $EB = $600,000 + $1,600,000 - $1,800,000$
 $EB = $400,000$

The physical count shows \$200,000 = \$600,000 - \$400,000) more than in the records. Apparently, there was a large error in the physical count or the records or both. After finding that error, the analysts can search for problems with missing inventory.

Potato
$$$160,000 + $600,000 = $500,000 + EB$$

Chips: $EB = $160,000 + $600,000 - $560,000$
 $EB = $260,000$

\$20,000 (= \$260,000 - \$240,000 physical count) discrepancy between the records and actual potato chips in inventory.

\$30,000 (= \$80,000 - \$50,000 physical count) discrepancy between the records and actual poker chips in inventory.

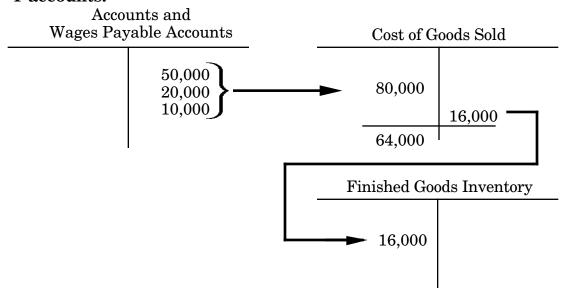
Comment: Because of inventory "shrinkage" due to theft, breakage or obsolescence and because inventory can be misclassified on the books, there are often small differences between what appears on the books and what exists in inventory. These differences between count and the accounting records appear large for normal "shrinkage." We would double check the physical count for errors and check the records for errors in recording inventory flows.

2.24 (McNeal Products; just-in-time methods and backflush costing.)

Journal Entries:

(1) Cost of Goods Sold	80,000	
Accounts Payable—Materials	,	50,000
Accounts Payable—Other Manufacturing		
Costs		20,000
Wages Payable		10,000
To record costs of production.		
(2) Finished Goods Inventory	16,000a	
Cost of Goods Sold	,	16,000
To record inventory.		•

T-accounts:



a\$16,000 = 400 units at \$40 per unit. (\$40 = \$80,000/2,000 units.)

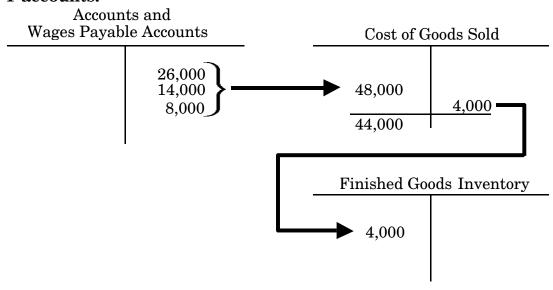
2-7 Solutions

2.25 (Memory Bank; just-in-time methods and backflush costing.)

Journal Entries:

(1)	Cost of Goods Sold	48,000	
	Accounts Payable—Materials	•	26,000
	Accounts Payable—Other Manufacturing		
	Costs		14,000
	Wages Payable		8,000
	To record costs of production.		•
	-		
(2)	Finished Goods Inventory	4,000a	
\ - /	Cost of Goods Sold	_, 5 0 0	4,000
	To record inventory.		-,000

T-accounts:



a\$4,000 = 100 units at \$40.00 per unit. (\$40.00 = \$48,000/1,200 units.)

2.26 (Loomis and Associates; job costs in a service organization.)

a. Journal Entries:

	(1)	Work in Process—Springsteen Productions	240,000 120,000 24,000	384,000
	(2)	Work in Process—Springsteen Productions Work in Process—RCI Records Overhead (Applied)	80,000 40,000	120,000
	(3)	Overhead	140,000	140,000
	(4)	Marketing and Administrative Costs	20,000	20,000
	(5a)	Accounts Receivable	600,000	600,000
	(5b)	Cost of Services Billed	480,000	320,000 160,000
b.		LOOMIS AND ASSOCIATES Income Statement For the Month Ending January	31	
	Less Gros Less			\$\frac{480,000}{\$120,000}\$
	D	irect Labor—Unbillable	••••••	(24,000)

Overhead—Underapplied.....

Marketing and Administrative.....

2-9 Solutions

 $(20,000)^{a}$

(20,000)

a\$140,000 actual - \$120,000 applied.

2.27 (Internet Designs; job costs in a service organization.)

a.	Journal Entries: (1) Work in Process—Mountain View Company 120,000 Work in Process—Palatine Productions 72,000 Direct Labor—Unbillable 8,000 Wages Payable	200,000
	(2) Work in Process—Mountain View Company 90,000 Work in Process—Palatine Productions	144,000
	(3) Overhead	140,000
	(4) Marketing and Administrative Costs	60,000
	(5a) Accounts Receivable	300,000
	(5b) Cost of Services Billed	210,000
	Work in Process—Palatine Productions	126,000
h	INTERNET DESIGNS	

b. INTERNET DESIGNS Income Statement For the Month Ending November 30

Revenue from Services	\$ 300,000
Less Cost of Services Billed	336,000
Gross Margin	\$ (36,000)
Less Direct Labor—Unbillable	
Plus Overhead—Over applied	4,000a
Less Marketing and Administrative Expense	
Operating Profit (Loss)	\$(100,000)

 $[^]a\$4,000=\$144,000$ applied to jobs and expensed as part of the cost of services billed $-\,\$140,000$ actual overhead incurred.

2.27 continued.

c. Both jobs show negative gross margins, as follows:

Mountain View:

Gross margin = \$200,000 - \$210,000 = \$(10,000).

Palatine Productions:

Gross margin = \$100,000 - \$126,000 = \$(26,000).

Granted, there is some over applied overhead that increases the cost of billed, but not enough to turn the negative gross margins into positive gross margins.

2.28 (Computer Systems, Inc.; job costs in a service organization.)

a.

Wages and	Work in Process:	Cost of	
Accounts Payable	E-Gadgets	Services Billed	
160,000 (1)			
100,000 (3)	(2) 54,000 144,000 (5b)	(5b)224,000	
40,000 (4)			

Overhead			Work in I E-Sh		Marketing and Administrative Costs	
(3) 100,000	84,000 (2)	(1) (2)	30,000 18,000	48,000 (5b)	(4) 40,000	

Accounts Receivable		E-Food			Revenues	
(5a)280,000		(1) (2)	20,000 12,000	32,000 (5b)		280,000 (5a)

 $\begin{array}{c|c} \text{Direct Labor} - \\ \hline \text{Unbillable} \\ \hline (1) & 20,000 \end{array}$

Entries:

- (1) Labor costs at \$100 per hour.
- (2) Overhead at \$60 per billable hour.
- (3) Overhead actually incurred in June.
- (4) Marketing and administrative costs.
- (5) Services billed.

2-11 Solutions

2.28 continued.

b.

COMPUTER SYSTEMS, INC. Income Statement For the Month Ending June 30

Revenue from Services	\$280,000
Less Cost of Services Billed	224,000
Gross Margin	\$ 56,000
Less:	•
Direct Labor—Unbillable	20,000
Overhead—Underapplied	
Marketing and Administrative	40,000
Operating Profit (Loss)	<u>\$ (20,000</u>)

a\$100,000 actual - \$84,000 applied.

2.29 (Crafty Ideas; Job costs in a service organization.)

a.

Wages and	Work in Process:	Cost of	
Accounts Payable	<u>Franklin Groceries</u>	Services Billed	
165,000 (1) 70,000 (3) 20,000 (4)	(1) 50,000 (2) 20,000 70,000 (5b)	(5b) 210,000	

Overhead				Work in I Truman		Marketi Administra		
	Overneau				11 uiiiai	<u>i i i ust</u>	Aummsua	uve Costs
(3)	70,000	60,000	(2)	(1)	100,000			
				(2)	40,000	140,000 (5b)	(4)20,000	

		Direct L	abor—		
Accounts Receivable		<u>Unbillable</u>		Revenues	
(5a) 300,000		(1)	15,000		
					300,000 (5a)
					,

Entries:

- (1) Labor costs at \$50 per hour.
- (2) Overhead at \$20 per billable hour.
- (3) Overhead actually incurred in March.
- (4) Marketing and administrative costs.
- (5) (5a) Franklin Groceries billed for \$100,000 and Truman Trust billed for \$200,000. (5b) Cost of services billed: Franklin--\$70,000; Truman-\$140,000

2.29 continued.

b.

CRAFTY IDEAS Income Statement For the Month Ending March 31

Revenue from Services	\$ 3	300,000
Less Cost of Services Billed		210,000
Gross Margin	\$	90,000
Less:		
Direct Labor—Unbillable		15,000
Overhead—Under-applied		10,000a
Marketing and Administrative		20,000
Operating Profit	\$	45,000

a\$10,000 = \$70,000 actual overhead incurred - \$60,000 applied to jobs and expensed as part of the cost of services billed.

- c. Franklin has a gross margin of \$30,000 and Truman has a gross margin of \$60,000. The ratio of gross margin to revenue is the same (30%) for both, so they appear equally profitable. If we had to choose between the two, we would choose Truman because it generates the highest total gross margin
- 2.30 (Appendix 2.1) (Computing equivalent units.)

To Complete Beginning Inventory: $[(1.060) \times$	
60,000 Units)]	24,000 E.U.
Started and Completed	160,000 E.U.
In Ending Inventory: .30 × 40,000 Units	<u>12,000</u> E.U.
Total	<u>196,000</u> E.U.

2-13 Solutions

2.31 (Appendix 2.1) (Computing product costs with incomplete products.)

	Physical Units	% Completed During Period	Equivalent Units
Units to account for:	i nysicai Units	During 1 eriou	Cilits
Beginning WIP	60,000	40%	24,000
Started & Completed	160,000	100%	160,000
Ending WIP	40,000	30%	12,000
Total	260,000		196,000
Costs to be accounted for	:		
Beginning WIP	\$ 80,000		
Current Period Costs	300,000		
→ Total costs to be	•		
accounted for	<u>\$380,000</u>		
			Cost per
Cost per E.U. done			<u>Unit</u>
this period \$300,000	$0 \div 196,000 \text{ E.U.}$	\$	31.53061 per E.U.
Costs assigned to units		ф 00.000	
Costs from beginning		\$ 80,000	
Current costs added		II. 00 705	
	$.53061 \times 24,000 \text{ E.U}$		
Current costs of units s (\$1.53061 × 160,00			
Total costs transferr		$\frac{244,898}{$361,633}$	
Total costs transferr	eu out	φ 501,055	
Costs assigned to endir	og WIP·		
(\$1.53061 × 12,000]		\$	18,367
Ψ1.33331 / 12,000	2.0./	Ψ.	
Total costs accounted f	for:	<u>\$ 380,000</u>	

2.32 (Ohio River Company; actual costs and normal costs.)

Actual Costs Direct Materials. \$ 5,000 Direct Labor 9,000 Variable Manufacturing Overhead..... 20,000 Fixed Manufacturing Overhead..... 26,000 Total Cost \$ 60,000 Normal Costs Direct Materials. 5,000 Direct Labor 9,000 Variable Manufacturing Overhead..... 18,000a 27.000bFixed Manufacturing Overhead..... \$ 59,000 Total Cost a18,000 = 200\% \times $9,000.$ b27,000 = 300\% \times $9,000.$

2.33 (Applied overhead in a bank.)

a. Total overhead applied.

Quarter	Normal Overhead			
1st	$200 \text{ million} \times \$0.01 =$	\$2,000,000		
2nd	$200 \text{ million} \times \$0.01 =$	\$2,000,000		
3rd	$200 \text{ million} \times \$0.01 =$	\$2,000,000		
$4 ext{th}$	$100 \text{ million} \times \$0.01 =$	\$1,000,000		

b. Estimated overhead for the Year:

```
\$0.01 = \text{estimated overhead/800 million}

800 \text{ million} \times \$0.01 = \text{estimated overhead}

800 \text{ million} \times \$0.01 = \$8,000,000
```

- 2.34 (Job costing for the movies.)
 - a. Carrying "flops" in inventory causes studios to report overstated assets. Writing down the "flop" to its market value will decrease both inventory in the asset section of the balance sheet, and profits in the income statement as the costs of the film are no longer held in inventory but expensed.

2-15 Solutions

2.34 continued.

b. Inventory should be reported at the lower of cost or market. Whenever the market value of a product is known to be below its cost, the product should be written down to its market value. The amount of the writedown is expensed in the period incurred.

2.35 (Job costing and ethics.)

- a) It would be unethical for Andre to falsify job cost reports by improperly assigning costs to the Canadian government job which were actually part of the cost of the General Electric job. Since Andre's boss suggested this course of action, he should approach higher levels of management with the problem. Given the potential illegality and other possible negative ramifications of this problem (such as lost reputation), it is likely that management will decide to write off the cost overruns instead of falsely reporting them.
- b) The fact that Andre's company is reimbursed on the Canadian government contract makes it particularly enticing to charge the excess costs to this project. However, since the Canadian government contract is based on costs, it may be an illegal action for the company to misrepresent costs charged to this project. If this action is discovered and proven in court, the company could be liable for the excess charges, interest and punitive damages. Andre and his boss could be held responsible for civil and criminal penalties plus the loss of their jobs and their reputations.

2.36 Just-in-time in the U.S. and Japan.

Japanese companies have been at the forefront in utilizing just-in-time techniques (particularly in the automobile industry), and therefore have more experience with JIT than U.S. companies. Japan also has limited resources in terms of land and storage, which leads to higher storage costs than for U.S. companies. Further, transportation distances are greater in the U.S. making reliable delivery more difficult. Thus, it is not surprising that the chemical industry in Japan is more effectively implementing just-in-time techniques

2.37 (Simon Construction Company; comparing job costs to management's expectations.)

Job 478:	Job Costs	Management's Expectations
Beginning Balance	\$19,600	
Labor	300	
Overhead Applied	<u> 180</u> (=	$.6 \times 300$)
Total	\$20,080	\$20,000

Comment: The total job cost is as close to management's expectations as one can expect.

Job 479:	Job	Costs	Management's Expectations
Beginning Balance	\$	9,400	_
Labor		2,600	
Overhead Applied		1,560 (=	$.6 \times \$2,600$
Total	\$	$13,\!560$	\$13,000

Comment: The \$560 overrun is 4% of the expected job costs. Although 4% is a small percent of the expected total job costs, it is likely a large percent of company profits. Imagine that the profits on this job are 10% of job costs. Then the cost overrun is 40% (= 4%/10%) of those profits. Although apparently small, this cost overrun warrants examination and correction in future jobs.

Job 480:	Job Costs	Management's Expectations
Beginning Balance	\$ 5,000	
Materials	800	
Labor	7,800	
Overhead Applied	<u>4,680</u> (=	$6.6 \times \$7,800$
Total	<u>\$ 18,280</u>	\$15,000

Comment: The job's cost overrun is more than 20% of management's expected costs. This is a major problem that must be corrected in future jobs.

Job Costs	Management's Expectations
\$ 4,200	
5,900	
<u>3,540</u> (=	$.6 \times \$5,900$)
<u>\$ 13,640</u>	\$10,000
	\$ 4,200 5,900 3,540 (=

Comment: Cost overrun is more than 35% of management's expected costs. (This problem is even bigger than the overrun on Job 480.)

2-17 Solutions

2.37 continued.

Job 482:	Job Costs	Management's Expectations
Materials	\$ 2,500	•
Labor	1,700	
Overhead Applied	1,020_(=	$.6 \times \$1,700$)
Total	\$ 5,220	\$4,000

Comment: The cost overrun is more than 30% of management's expected costs. (See comment for Job 481.)

It is important to note the relation of costs to work done. If both costs and work done exceed expectations, then the Company might not have a problem. The August data appear to support management's concerns, however.

As part of its effort to reduce costs, management should identify overhead cost drivers; that is, those things that cause overhead costs. It is unlikely that labor is the only cost driver for overhead, for example. Also, examine materials costs. Materials costs in construction are volatile. August is hurricane season. Have there been storms that caused destruction which required a lot of materials to rebuild buildings and infrastructure?

Note that actual overhead for the month (\$12,000) is \$1,020 higher than overhead applied of \$10,980 (= \$180 + \$1,560 + \$4,680 + \$3,540 + \$1,020). Here is the adjusting entry to clear the overhead account if instructors want to show it:

2.38 (Chu Engineering; analyzing costs in an engineering company.)

	City of X	Missouri River	Gulf States
Account Balance as of June 1:			
Direct Materials	\$ 1,000	\$ 800	
Direct Labor	4,000	3,200	
Overhead	4,000	3,200	
	\$ 9,000	<u>\$7,200</u>	
Added in June:			
Direct Materials	\$ 0	\$ 400	\$ 400
Direct Labor	1,200	2,000	1,600
Overhead	1,200	2,000	1,600
	${\$}$ 2,400	$\frac{4,400}{}$	\$3,600
Total Cost of Job	$\overline{\$11,\!400}$	\$11,600	\$3,600

2.39 (Comparing job costs to management's expectations.)

Comment: Cost overrun is 5.25% [(=\$4,210,000 - \$4,000,000)/\$4,000,000] of management's expected costs. Although this is a small cost overrun, management still might want to investigate to learn causes of the overrun. Further, a small cost overrun could be a large percentage of profit. For example, if the company expects to make a profit of 10% of expected job costs, then this 5.25% overrun translates into 52.5% of expected profit. (Expected profit = $.1 \times $4,000,000 = $400,000$. The overrun of \$210,000 is 52.5%. Even small cost overruns take a big bite out of profit.

Hyatt Suite: Job Costs Management's Expectations Beginning Balance \$ 1,800,000 \$ 550,000 Labor \$ 595,000 (= .7 × \$850,000) Total \$ 3,245,000 \$ \$3,000,000

Comment: Cost overrun is 8.17% [(= \$3,245,000 — \$3,000,000)/\$3,000,000] of management's expected costs. Although this is a small cost overrun, management still might want to investigate to learn causes of the overrun. Further, a small cost overrun could be a large percentage of profit. For example, if the company expects to make a profit of 10% of expected job costs, then this 8.17% overrun translates into 81.7% of expected profit. (Expected profit = $.1 \times $3,000,000 = $300,000$. The overrun of \$245,000 is 81.7% (= \$245,000/\$300,000) of profits. Even small cost overruns take a big bite out of profits.

2-19 Solutions

2.39 continued.

Bloomfield Stadium: Job Costs Management's Expectations

Materials \$ 1,100,000 Labor \$ 1,500,000

Overhead Applied $_{1,050,000} (= .7 \times \$1,500,000)$

Total \$3,650,000 \$2,500,000

Comment: Cost overrun is 46% [(= \$3,650,000 - \$2,500,000)/\$2,500,000] of management's expected costs. This is a significant percentage requiring further investigation and correction to improve future cost overruns on this job and to prevent such overruns on future jobs. It might be the case that management bid this job too low. If so, knowing the costs of this job will help assure that bids are sufficiently high to exceed costs in future jobs.

Another possible cause for this cost overrun may be wrongful assignment of costs, which may have ethical implications. It may be that the company is under contract to build the stadium for a percentage over cost. This type of arrangement can lead a company to miss-assign job costs so that it can potentially recover the cost overruns. If the costs do belong to the other projects currently being worked on there are two immediate issues to address; unethical cost allocation and extremely poor job bidding practices. The company needs to take a very close look at its bidding process.

Healthy Hospital: Job Costs Management's Expectations

Materials \$ 600,000 Labor \$ 260,000

Overhead Applied <u>182,000</u> (= .7 × \$260,000)

Total $\frac{\$ \ 1,042,000}{\$ \ 1,050,000}$

Comment: Costs are a bit lower than management's expectations.

It is important to note the relation of costs to work done. If both costs and work done exceed expectations, then the Company may not have a problem. The data appear to support management's concerns, however. It is also important to address the possibility that costs overruns are caused by the company using out-of-date cost data to generate it's expectations.

As part of its effort to reduce costs, management should identify overhead cost drivers; that is, those things that cause overhead costs. Then find ways to reduce costs. For example, suppose building maintenance costs exceed expectations. Could people take steps to reduce maintenance?

2.40	(He	(Heatnew; Compare just-in-time to a traditional accounting system.)				
	a.	Backflush Costing				
		Cost of Goods Sold	1,550,000			
		Work in Process Inventory (10% of costs)	465,000			
	b.	Traditional Costing				
		Materials Inventory	500,000			
		Work in Process Inventory	500,000			
		Work in Process Inventory	1,050,000			
		(For labor and overhead)				
		Finished Goods Inventory (90% of costs) 1,395,000 Work in Process Inventory	1,395,000			
		Cost of Goods Sold (70% of costs)	1,085,000			
2.41		arheel Publishing; compare just-in-time to a traditional stem.)	accounting			
	a.	Backflush Costing				
		Cost of Goods Sold	220,000			
		Work-in-Process Inventory 11,000 ^a Finished Goods Inventory 44,000 ^b Cost of Goods Sold	55,000			
		a \$11,000 = 0.05 × \$220,000				

^a \$11,000 = 0.05 × \$220,000 ^b \$44,000 = 0.20 × \$220,000

2-21 Solutions

2.41 continued.

b. Traditional Costing

Materials Inventory	100,000	100,000
Work in Process Inventory Materials Inventory	100,000	100,000
Work in Process Inventory	120,000	120,000
(For labor and overhead)		
Finished Goods Inventory	209,000	209,000
Cost of Goods Sold	165,000	165,000

2.42 (Appendix 2.1) (Sanchez Company; computing equivalent units and cost flows under process costing.)

Accounting for units:	Physical Units	% Completed During Period	Equivalent Units
Beginning WIP	20,000	60%	12,000
Started & completed	70,000a	100%	70,000
Ending WIP	40,000b	40%	<u>16,000</u>
Total	130,000		<u>98,000</u>
Accounting for costs:			
Beginning WIP	\$ 296,000		
Current period costs	2,862,000		
Total	<u>\$3,158,000</u>		
Costs per E. U. this period:	\$2,862,000 ÷ 9	98,000 \$29.2	Cost per <u>Unit</u> 204 per E.U.
Costs assigned to units to Costs from beginning V Current costs added to	WIP	\$ 296,000	
beginning WIP (\$29.	204 x 12,000)	350,448	
Current costs of units sta (\$29.204 × 70,000)	arted & complete	2,044,280	_
Total costs transferred	l out	\$2,690,728 \$29	9.90d
Costs assigned to ending (\$29.204 × 16,000)	WIP:	\$ 467,264	
Total costs accounted for	:	<u>\$3,157,992</u> c	

 $^{^{\}rm a}70{,}000~{\rm units} = 90{,}000~{\rm completed} - 20{,}000~{\rm completed}$ from beginning inventory.

2-23 Solutions

 $^{^{}m b}$ 40,000 Ending WIP = 20,000 Beginning Inventory + 110,000 started in September – 90,000 completed.

c\$8 difference due to rounding.

 d29.90 = $2,690,728 \div (20,000 \text{ units} + 70,000 \text{ units}).$

2.43 (Appendix 2.1) (Equivalent units; solving for unknowns.)

	%	
Physical	Completed	Equivalent
Units	this Period	Units
To complete Beginning Inventory 1,000	40% (2)	400 (1)
Units Started & Completed 4,000	100%	4,000
Ending Inventory3,000	40%	<u>1,200</u>
		5,600

(1) 400 = 5,600 - 4,000 - 1,200.

a.

(2) $40\% = 400 \div 1{,}000$. Therefore, Beginning Inventory must have been 60% complete.

b.		Equivalent	Conversion
		$\overline{\ \ }$ Units	Costs
	To complete Beginning Inventory	. 4,200	\$18,270 (1)
	Units Started & Completed	. 6,000	26,100 (2)
	Ending Inventory	. 2,000	,
	-	•	<u>8,700</u>
	Total Period Conversion Costs		<u>\$53,070</u>

First, compute unit conversion costs from what we know about ending inventory: $\$8,700 \div 2,000$ E. U. = \$4.35 per E. U.

- (1) $$18,270 = 4,200 \times 4.35 .
- (2) $$26,100 = 6,000 \times 4.35 .

2.44 (Appendix 2.2) (Smiley Company; completing missing data.)

The answers appear (on the following page) as footnotes to these T-accounts.

Accounts Payable			ect Materia	als Inventory	Wo	rk-in-Proce	ess Inventory	F	inished Goo	ds Inventory
6,000	4/1	4/1	12,000	, and the second	4/1	4,500	•	4/1	11,000	_
40,000 42,000b			$42,000^{ m b}$	43,000f ——		→43,000f				84,000 ^d
8,000	4/30	4/30	<u>11,000</u> g		-		89,000———		→ 89,000	·
<u>8,000</u>	4/30	4/50	<u>11,000</u> 8				09,000	4/30	16,000	
I			I					1,00	10,000	
Overhead									Cost of Go	oods Sold
Actual Applied										9040 2014
14,800 15,600° —						▶15,600°			→ 84,000 ^d	
800e						. ,			. ,	
Wages Payable										
31,200 —						→ 31,200				
(= 2,600 hrs)					4/30	<u>5,300</u> a				
X \$12)										
								Hnd	ler/Overann	lied Overhead
									ici/Overappi	800 ^e
						l				800

2-25 Solutions

2.44 continued.

Note: Predetermined Overhead Rate = $\frac{$180,000}{30,000 \text{ Direct Labor Hours}}$

= \$6 per Direct Labor Hour.

aWork-in-Process Inventory:

Direct Materials	\$ 2,600
Direct Labor (\$12 × 150 hours)	1,800
Overhead (\$6 × 150 hours)	900
Total	\$5,300

bDirect Materials Purchased = \$40,000 + \$8,000 - \$6,000 = \$42,000.

^cOverhead Applied = $$6 \times 2,600$ direct labor hours = \$15,600.

eOverapplied Overhead = \$15,600 - \$14,800 = \$800. (Note: Credit may be to cost of Goods Sold instead of Under/Overapplied Overhead.)

fDirect Materials Used = \$89,000 + \$5,300 - \$4,500 - \$15,600 - \$31,200 = \$43,000.

 $\text{gEnding Direct Materials Inventory} = $42,000 + $12,000 - $43,000 \\
 = $11,000.$

2.45 (Premier Printing, Inc.; incomplete data—job costing.)

The following information should be included (in summary) in a report to management.

	Work in Process			(Cost of Goo	ds Sold
Cash	<u> </u>	Job No	o. 11		Job No.	11
	\mathbf{M}	4,000*	4,000	${f M}$	4,000*	
9,200*	${ m L}$	19,200*	38,400	${f L}$	38,400	
	O_3	9,600	19,200	O^2	19,200	
	0/1	22.222			24 200%	
	6/1	32,800			<u>61,600</u> *	
	${ m L}^1$	19,200				
	O^4	9,600				
		$\underline{\underline{0}}$				

<u>Wages Payable</u>		Job No	o. 12		Job No. 12	2
	M^5	6,000	6,000	\mathbf{M}	6,000	
64,000*	Γ_{e}	24,000	24,000	\mathbf{L}	24,000	
	O^7	12,000	12,000	O	12,000	
		$\underline{\underline{0}}$			42,000	
		_				

Ove	erhead	Job No. 13	Overhead <u>Adjustment</u>
Actual 40,000*	Applied 32,000 ⁹	M 3,200* L 20,800* O ⁸ 10,400	8,000 ¹⁰
	8,00010	6/30 <u>34,400</u>	

Note: See footnotes on following page.

2-27 Solutions

2.45 continued.

Footnotes to Problem 2.45.

M refers to direct materials.

L refers to direct labor.

O refers to manufacturing overhead.

²Applied overhead =
$$$61,600 - $4,000 \text{ materials} - $38,400 \text{ direct labor}.$$

= $$19,200$

:. Applied overhead =
$$$19,200/$38,400 = 0.50$$
 times labor dollars.

5
Materials for Job No. 12 = Purchases – materials for Job No. 13 = $$9,200 - $3,200$ = $$6,000$

10
Underapplied Overhead = Actual – Applied = $$40,000 - $32,000 = $8,000$.

^{*}Numbers given in the problem.

¹Labor to complete job is \$19,200 since the beginning inventory was 50% complete.

³Overhead in beginning inventory = $0.50 \times $19,200 = $9,600$.

⁴Overhead applied in June = $0.50 \times \$19,200 = \$9,600$.

⁷Overhead for Job No. $12 = 0.50 \times \$24,000 = \$12,000$.

⁸Overhead for Job No. 13 = $0.50 \times $20,800 = $10,400$.

 $^{^{9}}$ Applied Overhead = \$9,600 + \$12,000 + \$10,400 = <math>\$32,000.

2.46 (Kansas Rollerblades, Inc.; reconstruct missing data.)

This is a challenging problem. We put the work in process account on the board for the "big picture," then solve for each item in the account as follows:

Work in Process						
Beginning Balance	(a)	86,200	53,500	(d)	Transferred to	
Direct Materials	(b)	70,314	•		Finished Goods	
Direct Labor	(c)	67,700	204,014	(f)	Disaster Loss	
Overhead Applied	(e)	33,300	•			
Ending Balance		<u>-0-</u>				
J						

The calculations are shown below. We usually present these using both T-accounts and the following formulas.

- (a) Given.
- (b) Direct Materials = Beginning Inventory + Purchases Ending Inventory Indirect Materials = $$49,000^a + $66,400^* $43,000^a $2,086^a = \frac{$70,314}{}$
 - *Purchases = Account Payable, Ending + Cash Payments Accounts Payable, Beginning = $$50,100^a + $37,900^a $21,600^a = $66,400$
- (c) Direct Labor = Payroll Indirect Labor = $\$82,400^a \$14,700^a = \underline{\$67,700}$
- (d) Cost Transferred to Finished Goods = Finished Goods, Ending + Cost of Goods Sold Finished Goods, Beginning

$$=\$37,\!500^{a} + (\$396,\!600^{a} - \$348,\!600^{a}) - \$32,\!000^{a}$$

$$= \underline{\$53,\!500}$$

(e) Overhead Applied = Ending Manufacturing Overhead – Beginning Manufacturing Overhead + Overapplied Overhead

$$= \$217,000^{a} - \$184,900^{a} + \$1,200^{a} = \underline{\$33,300}$$

(f) Loss
$$= \$86,200^{a} + \$70,314 + \$67,700 + \$33,300 - \$53,500$$

$$= \$204,014$$

Note: The insurance company may dispute paying the \$1,200 overapplied overhead.

2-29 Solutions

^aGiven in the problem.

- 2.47 (Midwest Insurance Company; evaluating cost systems used in financial service companies.)
 - a. Mr. Frank's decision regarding the most appropriate type of accounting system actually involves two decisions which are somewhat independent. Midwest currently uses the equivalent of a job-order system based on actual costs, which is being compared with Northern's system, effectively a process-cost system (within the three categories of loans) based on standard costs. The decisions to be made then involve the following dimensions:
 - 1. The degree to which accounting data is accumulated to a *specific* unit of output as opposed to *groups* of units (job-order vs. processcost), and
 - 2. The degree to which *actual* cost data is used to satisfy the requirements of the users of accounting data as opposed to using *predetermined* data to satisfy these requirements.

In practice, the nature of the business will suggest the type of system to be used, but the decisions are by no means absolute—many different combinations and variations can and do exist.

Several specific characteristics of the product (service) and business are helpful in guiding the decision between potential systems. These include:

- 1. Homogeneity of output—standard data and process-costing are generally better in situations where output is relatively uniform.
- 2. Nature/knowledge of demand—in order to use predetermined rates (especially overhead), volume and mix of demand must be somewhat predictable.
- 3. Performance measurement—standard costs provide a (hopefully realistic) benchmark for evaluating performance, but actual data must be collected to allow comparison.
- 4. Impact of variances—where variances can be significant and more than temporary, the additional detail provided in actual and joborder systems may warrant their use.
- 5. Estimating/billing—where this must be performed for individual customers, detailed data are usually required.

these the Summarizing systems in terms of two advantages/disadvantages, Midwest's system provides detailed data which may be beneficial in performance measurement and projection of cost changes if the mix of loan types varies in the future, with the disadvantage of additional record keeping and clerical costs. Northern's system has the obvious advantage of being inexpensive and providing a standard for performance measurement, but may not provide the detail to make this measurement meaningful or allow effective variance analysis. In addition, Northern's overhead allocation scheme may rely on a relatively consistent mix of loan types.

Although the above characteristics would suggest a choice of systems given equal costs of the accounting systems, the cost/benefit question must be addressed due to the fact that costs of the accounting systems are *not* equal. The additional record keeping and clerical costs inherent in the job-order/actual system, which are currently of primary concern to Mr. Frank, should not be incurred unless they are justified by the benefits provided by greater cost visibility.

In the case of the Northern and Midwest systems, the following differences between the two are important in making the choice of an appropriate system:

- Both the average cost and the variability of Midwest's loan processing costs are much greater than those of Northern.
- The components of Midwest's loan processing costs can be significantly different from loan to loan (e.g., some loans involve travel costs while others do not).
- Midwest apparently receives loans on an individual basis rather than as a package.
- Midwest's processing costs include outside services such as consulting over which it may have very little control or ability to predict.

2-31 Solutions

In light of the foregoing, Midwest should probably stay for the most part with its present system of using actual costs, since the variability in its loan processing costs would make it very difficult to develop meaningful standards in the first place. It would be very difficult to estimate in advance the processing costs for a specific loan, and performance measurement based on standard costs may not carry much meaning, especially in the area of outside services. It would also be difficult for Midwest to allocate overhead costs, since not all loans entail the same overhead cost components and there does not seem to be a rational basis for allocation of these costs. Midwest could, however, batch some of the loans together if there were no specific "need to know" the cost of processing a particular loan. Midwest probably looks at overall loan processing costs in developing an interest rate or fee charged to banks and other financial institutions, and, if so, should not be overly concerned with processing costs on individual loans. Midwest's Mortgage Division manager points to variability as an argument against standards, he does not mention any benefit related to collecting costs for each loan.

2.47 continued.

b. Exhibit 1 shows the cost flows under the respective systems. Under both, total costs are initially accumulated in various Payables accounts. Under Northern's system, a "product" is a loan category, with a Direct Labor and an Overhead account maintained under each category. Costs are recorded in the other accounts (other than Payables) at standard, with the differences collected in Variance accounts. Thus, Northern maintains a total of eight accounts exclusive of Payables. Midwest, of course, does not require Variance accounts, but maintains up to six accounts for each loan and, hence, must maintain a significantly greater number of total accounts.

Exhibit 1 Comparative Cost Flows

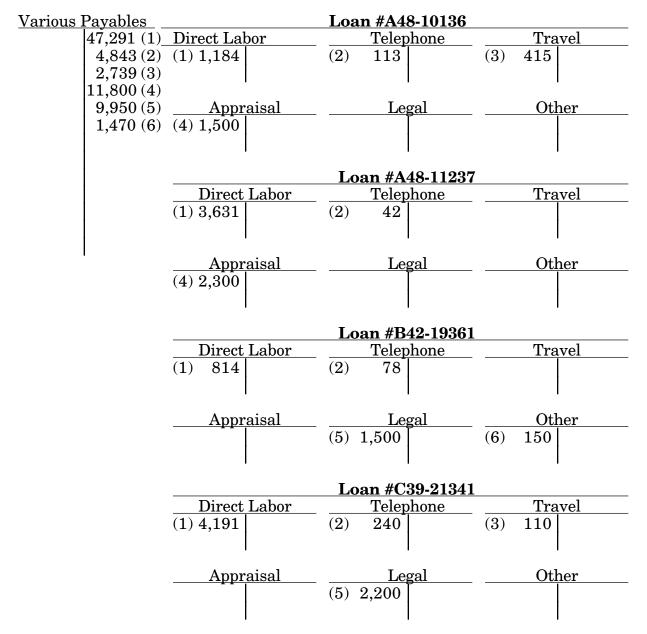
Standard/Process Costing Northern Insurance

Various Pa	yables	FHA/VA Loans						
	8,172 (1)		Direct	Labor		Over	head	
	4,626 (2)		4,200		$\overline{(2)}$	5,460		
	, ()	` /	,		` /	-,		
			1			1	l	
				Convention	nal l	Loans		
			Direct			Over:	head	
		(1) 3	31,160		(2)	40,508		
				Developm	ent]			
			Direct	Labor		Over	head	
		(1) 2	20,440		(2)	26,572		
			ъ.					
				rect				
				Variance				
		(1)	2,372					
		\cap	workee	d Variance				
		$\frac{0}{(2)}$	2,086	a variance				
		(4)	4,000					

2-33 Solutions

Exhibit 1 (cont.)

Actual/Job-Order Costing Midwest Insurance



Note: Debits do not equal credits for each entry because this is only a partial listing of loans processed in July as shown in the text Exhibit 2.12.

- 2.48 (Appendix 2.2) (Custer Manufacturing; job costing using equivalent units.)
 - a. Cost of WIP inventory on December 31, Year 1 for four departments:

Fabricating Department

Plastic		Direct Materials	Direct Labor	Overhead
\$12.75 per Square Foot	Cost per Equivalent Unit	\$12,750/100 = \$127.50	\$1,424/89 = \$16	\$.45 × 855/95 = \$4.05

Cost of Ending Inventory:

$$(\$127.50 \times 12) + (\$16 \times 6) + (\$4.05 \times 12) + (\$12.75 \times 50) = \$2,312.10$$

Testing Department

	Transfer-in Costs	Direct Labor	Overhead
Cost per Equivalent Unit	\$127.50 + \$16 + \$4.05 = \$147.55	\$444/74 = \$6	\$301.92/74 = \$4.08

Cost of Ending Inventory:

$$(\$147.55 \times 7) + (\$6 \times 7) + (\$4.08 \times 7) = \$1,103.41$$

Assembly Department

	Transfer-in Costs	Frames	Direct Labor	Overhead
Cost per	\$147.55 + \$6	\$408.52	\$612/51	\$232.56/51
Equivalent	+ \$4.08		= \$12	= \$4.56
Unit	= \$157.63			

Cost of Ending Inventory:

$$(\$157.63 \times 18) + (\$408.52 \times 31) + (\$12 \times 8) + (\$4.56 \times 8) = \$15,633.94$$

2-35 Solutions

2.48 a. continued.

Shipping Department

	Transfer-in Costs	Packing Material	Direct Labor	Overhead
Cost per	\$157.63 + \$408.52	\$75	\$256/32	\$64/32
Equivalent	+ 12 + \$4.56		= \$8	= \$2
Unit	= \$582.71			

Cost of Ending Inventory:

$$(\$582.71 \times 19) + (\$75 \times 16) + (\$8 \times 8) + (\$2 \times 8) = \$12,351.49$$

b. Cost of Goods Sold for 23 Units Shipped:

$$(\$582.71 \times 23) + (\$75 \times 23) + (\$8 \times 23) + (\$2 \times 23) = \$15,357.33$$

c. Cost of Units Spoiled:

d. The cost of units sold = \$688 (= \$15,357/23 units), which is less than the target of \$700 per unit. The spoilage of \$2,941.44 is greater than 10% of the cost of goods sold (CGS = \$15,357). So costs of good units are slightly lower than target (which is good) and the cost of spoilage is greater than target (which is bad). Even if the unit had not been dropped in shipping, the spoilage costs would have been greater than 10% of cost of goods sold. Spoilage appears to be an area of concern.